

32-1060 REV 0623

Page 1 of 23

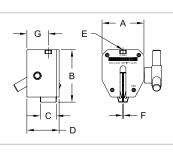
## All dimensions shown as in [mm]

**Tensile / Pull** 

## Wedge grips

Heavy-duty grips designed for a range of tensile testing requirements up to 2,000 lbF [10 kN]. Self-tightening stainless steel serrated or rubber jaw faces engage the sample through a spring loaded knob and rack and pinion type mechanism. The jaws ride on rollers, eliminating jamming common in conventional wedge grips.

Model No.	Α	В	С	D	Е	F	G
G1061-1			0.375 [9.5]	0.95 [24.1]	5/16-18 UNC		0.62 [15.7]
G1061	1.95	2.45	0.75 [19.1]	1.50 [38.1]	1/2-20 UNF	0 - 0.25 [0 - 6.4]	1.00 [25.4]
G1061-2	[49.5]	[62.2]	1.00	1.75	1/2-20		1.13
G1061-3			1.00 [25.4]	[44.5]	UNF	0 - 0.20 [0 - 5.1]	[28.7]





Model No.	Capacity lbF [N]	Weight Ib [kg]	Jaw Material / Hardness	Included Adapters	
G1061-1	200 [900]	0.50 [0.23]		5/16-18M to #10-32F,	6
G1061	1200 [5,300]	0.80 [0.36]	416 SS / 55 RC	#10-32 M/M stud*, 5/16-18 M/M stud*	
G1061-2	2,000 [9,000]	0.90		1/2-20M to 5/16-18F,	
G1061-3	50 [250]	[0.41]	Neoprene rubber Durometer = 70	1/2-20 M/M stud*, 5/16-18 stud*	



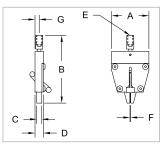
\* Includes jam nuts

#### Miniature wedge grip

For general low force pull testing applications. The serrated, self tightening steel jaws are easily opened with a spring-loaded lever.



Includes a #10-32 M/M stud with jam nuts









# **Grips & Attachments**

32-1060 REV 0623

### Miniature component grip

For testing small and hard-to-reach electronic and mechanical components. Slender profile allows this grip to be used in a wide range of applications.

Model No.	Capacity lbF [N]	Weight lb [kg]	A	В	с	D	E
G1003	30	0.05	0.5	1.7	0.5	0 - 0.07	0.15
	[150]	[0.02]	[12.7]	[43.2]	[12.7]	[0 - 1.8]	[3.8]

Includes a #10-32 M/M stud with jam nuts

### Multi-jaw grip

For gripping round or odd shaped items. Jaws expand and retract by rotating the housing.

Model No.	Capacity IbF [N]	Weight lb [kg]	ØA	В	с	ØD	E	ØF
G1056	100 [500]	0.30 [0.14]	3.50 [88.9]	2.30 [58.4] MAX	1.63 [41.4]	1.55 [39.4]	0.075 [1.91]	0.40 - 1.25 [10.2 - 31.7]

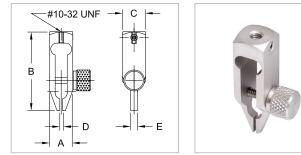
Includes a #10-32 M/M stud with jam nuts

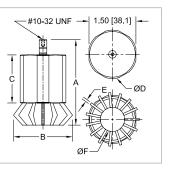
### **Clevis grip**

This grip is designed for ergonomic assessment, spring testing, and other pull testing applications.

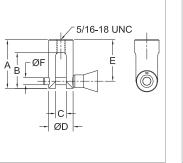
Model No.	Capacity lbF [N]	Weight lb [kg]	A	В	с	D	E	ØF
G1077	500	0.29	1.70	1.25	0.38	0.85	1.45	0.25
	[2,500]	[0.13]	[43.2]	[31.8]	[9.7]	[21.6]	[36.8]	[6.3]

Includes a 5/16-18M to #10-32F thread adapter, 5/16-18 M/M stud with jam nuts, and #10-32 M/M stud with jam nuts













Mark-10 Corporation ■ www.mark-10.com ■ info@mark-10.com Toll-free: 888-MARK-TEN ■ Tel: 631-842-9200 ■ Fax: 631-842-9201



Specifications subject to change without prior notice

Page 2 of 23

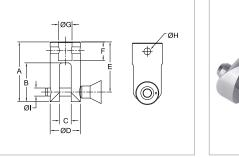
32-1060 REV 0623

## High capacity clevis grip

This high capacity grip is designed for spring testing and pulling testing applications. Integrated eye end.

Model No.	Capacity lbF [kN]	Weight lb [kg]
G1090	2,000 [9]	0.78 [0.35]

Α	В	С	ØD	E	F	ØG	ØН	ØI
2.77	1.80	0.55	1.40	2.32	0.87	0.63	0.32	0.38
[70.4]	[45.7]	[14.0]	[35.6]	[58.9]	[22.1]	[15.9]	[8.0]	[9.7]

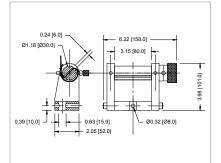




## Ribbon wrap grip

Secures textile webbing, tape, and braided materials typically used in construction, shipping, and other industrial uses. Integrated eye end.

Model No.	Capacity lbF [kN]	Weight lb [kg]
G1111	2,000 [10]	5.2 [2.4]







Mark-10 Corporation ■ www.mark-10.com ■ info@mark-10.com Toll-free: 888-MARK-TEN ■ Tel: 631-842-9200 ■ Fax: 631-842-9201



Specifications subject to change without prior notice

Page 3 of 23

32-1060 REV 0623

Packaging / Peel / Friction

### Film and paper grips

For gripping film, paper, and other thin materials for tensile and peel testing. Adjustable serrated interlocking jaws grip the sample securely.

Model No.	Capacity IbF [N]	Weight lb [kg]	A	В	с	D
G1008		0.31 [0.14]	1.25 [31.8]	2.50 [63.5]	1.2 [30.5]	0 - 0.15 [0 - 3.8]
G1015-1	100 [500]	0.65 [0.29]	3.00 [76.2]	3.00 [76.2]	1.90 [48.3]	0 - 0.50 [0 - 12.7]
G1015-2		0.80 [0.36]	5.00 [127.0]			
G1015-3		0.90 [0.41]	7.00 [177.8]			

Includes a #10-32 M/M stud with jam nuts

#### Pneumatic film and paper grip

Fully enclosed, air-powered grip for seal strength testing of packaging, elongation testing of various materials, and other tensile testing requirements. Serrated interlocking jaws effectively grip samples for up to 100 lbF of force. The grip features a unique integrated open/close valve for quick sample engagement and disengagement. An air connection kit, consisting of tubing and fittings needed to connect two grips, is available separately. A membrane repair kit is also available. See below.

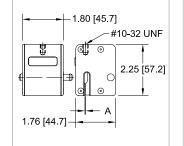
Model No.	Capacity	Weight Ib [kg]	Max. pressure PSI (MPa)	Air input thread	A
G1046	100 lbF [500 N] at 100 PSI [0.86 MPa]	0.58 [0.26]	125 [0.86]	#10-32 UNF	0 - 0.13 [0 - 3.3]

Includes a #10-32 M/M stud with jam nuts, one spare rubber membrane\*, one alcohol wipe, and two cotton swabs

Model No.	Description			
AC1019	Air connection kit for G1046			
AC1044*	Maintenance kit for G1046*			

The optional maintenance kit\* consists of:

- Rubber membrane (qty. 5)
- Alcohol wipe (qty. 5)
- Cotton swab (qty. 12)
- Wrench set







The optional air connection kit consists of:

- Coiled tubing, 1/8" OD, 1/16" ID, 8" retracted length (qty. 2)
- Y-splitter (qty. 1)

G1008

G1015-X

#10-32 UNF

C

#10-32 UNF E I----

- Straight tubing, 1/8" OD, 1/16" ID, 5' length (qty. 1)
- Elbow fitting, tubing termination (qty. 2)
- Elbow fitting, tubing to #10-32M (qty. 1)
- Thread adapter, #10-32F to 1/4" NPT M (qty. 1)
- Adhesive-backed guide (qty. 4)

\* The flexible internal membrane actuating the movable jaw has a variable life expectancy dependent upon the maximum air pressure used and the quality of the compressed air. It should be free from impurities, solvents and oils. Since field conditions are outside of Mark-10's control, the standard 3-year warranty does not apply to the flexible membrane. For convenience, a spare membrane and alcohol wipe is included with every new grip. A membrane repair kit may be purchased from Mark-10.



Mark-10 Corporation ■ www.mark-10.com ■ info@mark-10.com Toll-free: 888-MARK-TEN ■ Tel: 631-842-9200 ■ Fax: 631-842-9201



## **Grips & Attachments**

G1008

G1015-X

Page 4 of 23

## **Grips & Attachments**

32-1060 REV 0623

## 90° peel fixture

For testing adhesive strength of tapes, films, and packaging. Maintains a 90° angle between the table and direction of pull. An integrated limit switch automatically stops the motion of the following motorized test stands when the working table has reached its end of travel: ESM303, ESM1500(S)LC\*, ESM750(S)LC\*. Optional adjustable angle accessories are available.



Model No.	Description	Capacity lbF [N]	Weight lb [kg]
G1109	90° peel fixture	100 [500]	6.0 [2.7]
AC1078	Adjustable angle pulley adapter	30 [150]	1.4 [0.6]
AC1079	Adjustable angle mount	100 [500]	1.7 [0.8]
AC1080	Adapter, G1023 / G1058 grip to G1109	100 [500]	0.4 [0.2]
AC1087	Adapter, G1109 to ESM1500(S)LC / ESM750(S)LC test stands	-	-

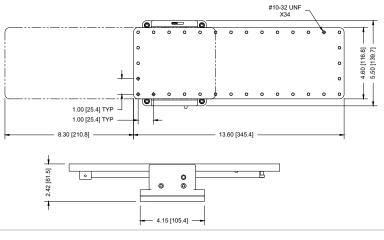
Compatible with:

- Model ESM303 motorized test stand, when used with a force gauge
- Models ESM1500LC, ESM1500SLC, ESM750LC, ESM750LC, ESM750SLC motorized test stands, when used with AC1087 adapter

Not compatible with:

- Model ESM303 motorized test stand, when used with the AC1062 load cell/indicator mounting kit
- Models ESM1500FG, ESM1500SFG, ESM750FG, ESM750SFG motorized test stands

\*AC1087 adapter required







Page 5 of 23





Page 6 of 23

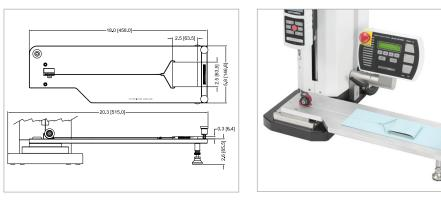
32-1060 REV 0623

## **Coefficient of friction fixture**

For determining friction properties of paper, film, and other thin flexible materials. Conforms to ASTM D1894 and other relevant standards. Includes work table, 200 g sled, cable, and low-friction pulley. Static and kinetic coefficients can be measured using the M5-2-COF gauge.

Model No.	Description
G1086	Coefficient of friction fixture

Compatible with the following test frame models: F105, F305, F505, F755, F755S, ESM303. Adapters available for other models.



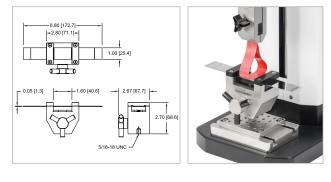
### Loop tack fixture

Designed for tack force testing of pressure-sensitive adhesives, in conformance with ASTM D6195 and related standards. A looped sample is loaded onto the test strip, and the closed end of the loop is secured by an upper grip (not included - suggested model: G1008, pictured below). The test strip may be indexed in three positions, allowing for three tests to be performed between cleaning cycles.

Model No.	Capacity	Weight*	Test strip
	IbF [N]	lb [kg]	material
G1098	100	1.10	T304 SS,
	[500]	[0.5]	per ASTM A666

\* Including one test strip

Includes a 5/16-18 M/M stud with jam nuts.







#### 32-1060 REV 0623

# **Grips & Attachments**

Page 7 of 23

## Score bending fixture

Used to produce a 90° bend in fiber board materials and plastics to conform to TAPPI standard T829. Set of upper and lower dies.

5/16**-**18 UNC

0.063 [1.6] -

1.313 [33.4]

- 1.00 [25.4]

0.875 [22.2]

4.40 [111.8]

0

4.00 [101.6]

2.00 [50.8]

5.00 [127.0] 5.90 [149.9]

(

۲

Model No.	Capacity IbF [N]	Weight lb [kg]	
G1071	50 [250]	Upper die: 0.15 [0.67] Lower die: 0.30 [0.14]	

Upper die includes a 5/16-18M to #10-32F thread adapter and #10-32 M/M stud with jam nuts.

Lower die includes mounting hardware for the following test stands: ESM303, ESM1500/750 (w/AC1055 plate), ES30, TSC1000, TSF, ES10/ES20 (w/AC1060 plate).

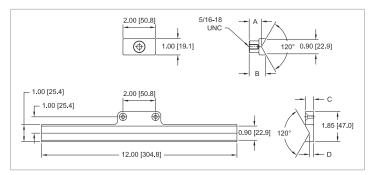
Recommended for use with a motorized test stand.

## **Opening force fixture**

Used to determine the opening force of flat folded cartons along score lines. Set of upper and lower dies.

1.063 [27.0]

Ŧ



Model No.	Capacity lbF [N]	Weight lb [kg]	A	В	с	D
G1072	50 [250]	Upper die: 0.06 [0.03] Lower die: 0.10 [0.05]	0.75 [19.1]	1.00 [25.4]	0.50 [12.7]	0.25 [6.4]



Upper die includes a 5/16-18M to #10-32F thread adapter and #10-32 M/M stud with jam nuts.

Lower die includes mounting hardware for the following test stands: ESM303, ESM1500/750 (w/AC1055 plate), ES30, TSC1000, TSF, ES10/ES20 (w/AC1060 plate). Recommended for use with a motorized test stand.





# **Grips & Attachments**

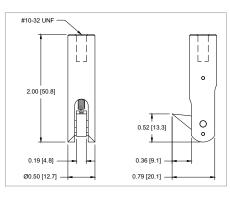
32-1060 REV 0623

## Flip Cap Pull Grip

Designed to engage the tab on a flip cap for pull-off force measurements. A spring-loaded hook retracts as it is lowered into the starting position, then snaps into place below the tab.

Model No.	Capacity lbF [N]	Weight lb [kg]
G1104	20 lbF [100 N]	0.10 lb [0.04 kg]

Includes a #10-32 M/M stud with jam nuts





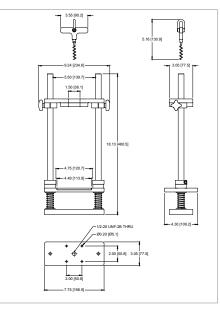
Page 8 of 23

## **Cork Pull Fixture**

Designed to extract a cork stopper out of a bottle for pull force measurements, in conformance with ISO 9727.

Model No.	Capacity lbF [N]	Weight lb [kg]	
G1105	200 lbF [1000 N]	9.5 lb [4.3 kg]	

Includes a G1035 large hook, G1018-2 swivel adapter, and test stand mounting hardware. Recommended for use with a motorized test stand.







Mark-10 Corporation ■ www.mark-10.com ■ info@mark-10.com Toll-free: 888-MARK-TEN ■ Tel: 631-842-9200 ■ Fax: 631-842-9201



32-1060 REV 0623

**Grips & Attachments** 

0.63 [Ø15.9] - 0.39 [10

5.08 [129.0]

Ø0.63 [Ø15.9]

.18 [30.0]

1.18 [30.0]

1.14 [29.0]

0.39 [10.0]

Page 9 of 23

Vise / Parallel Jaw

## Parallel jaw / vise-action grip, large

For general tensile and pull testing applications. Includes an adjustable stop to ensure consistent sample placement. Integrated eye end.

Model No.	Capacity	Weight	Housing	Jaw
	lbF [kN]	lb [kg]	Material	Material
G1100	2,000 [9 k]	5.9 lb [2.7]	Aluminum	Hardened steel, 58 RC

3.94 in [100.0 mm] extended length jaws are available. See website for details.

## Parallel jaw / vise-action grip, medium

For general tensile and pull testing applications. Integrated eye end.

Model No.	Capacity	Weight	Housing	Jaw
	IbF [N]	lb [kg]	Material	Material
G1101	200 [1,000]	1.0 lb [0.5]	Aluminum	Hardened steel, 58 RC

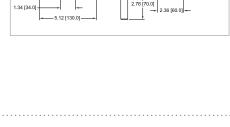
Extended length jaws are available: 1.97 in [50.0 mm], 3.15 in [80.0 mm], 3.94 in [100.0 mm]. See website for details.

## Parallel jaw / vise-action grip

For general tensile and pull testing applications.

Model No.	Capacity IbF [N]	Weight Ib [kg]	A	В	с	D
G1013	200	0.65	1.75	2.25	1.25	0 - 0.25
	[1,000]	[0.29]	[44.5]	[57.2]	[31.8]	[0 - 6.3]

Includes a 5/16-18M to #10-32F adapter and #10-32 M/M stud with jam nuts



Ø0.32 [Ø8.0]

2.95 75.0

1.27 [32.3

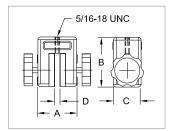
E-E

18 [30.0] 2.36 [60.0

1.18 [30.0

0









Mark-10 Corporation ■ www.mark-10.com ■ info@mark-10.com Toll-free: 888-MARK-TEN ■ Tel: 631-842-9200 ■ Fax: 631-842-9201



# **Grips & Attachments**

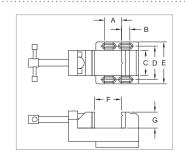
32-1060 REV 0623

## Vise grip, standard

General purpose vise, for a wide range of tension and compression testing applications.

Model N	lo.		pacity F [N]	Weight Ib [kg]			
G1074		500	[2,500]	2.0 [0.9]			
A		B	С	D	E	F	G
1.00 [25.4]	-	.50 2.7]	1.50 [38.1]	2.00 [50.8]	2.50 [63.5]	0 - 1.50 [0 - 38.1]	1.00 [25.4]

Includes mounting hardware and adapters to mount to the following test stands: ESM303, ESM1500/750 (w/AC1055 plate), ES30, TSC1000, TSF, ES10/ES20 (w/AC1060 plate)





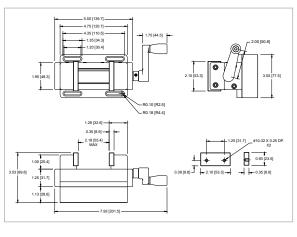
Page 10 of 23

## Vise grip, self-centering

General purpose vise, for a wide range of tension and compression testing applications. Self-centering, replaceable jaws can be field-modified to improve sample gripping characteristics.

Model No.	Capacity IbF [N]	Weight Ib [kg]
G1106	500 [2,500]	3.00 [1.36]

Includes mounting hardware and adapters to mount to the following test stands: ESM303, ESM1500/750 (w/AC1055 plate), ES30, TSC1000, TSF, ES10/ES20 (w/AC1060 plate).







Mark-10 Corporation ■ www.mark-10.com ■ info@mark-10.com Toll-free: 888-MARK-TEN ■ Tel: 631-842-9200 ■ Fax: 631-842-9201



#### 32-1060 REV 0623

Wire / Rope / Yarn / Tubing

#### Wire terminal grips

For securing wire terminals, cables, connectors, and other samples for pull testing.

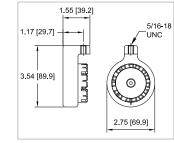
Model No.	Capacity IbF [N]	Weight lb [kg]	ØA	В	с	D
G1001					0 - 0.125 [0 - 3.1]	
G1001-1	200 [1,000]	0.29 [0.13]	1.00 [25.4]	3.40 [86.4]	0.125 - 0.25 [3.1 - 6.3]	1.45 [36.8]
G1001-2	[1,000]			0.25 - 0.375 [6.3 - 9.5]		

Includes a 5/16-18M to #10-32F adapter and #10-32 M/M stud with jam nuts

### Wire terminal grip, turret style

For securing wire terminals, cables, connectors, and other samples for pull testing. Indexing wheel contains grooves of varying widths to accommodate a wide range of sample shapes and sizes.

Model No.	Capacity IbF [N]	Groove Widths	Weight lb [kg]
G1076	500 [2,500]	0.03 [0.7], 0.04 [1.0], 0.06 [1.5], 0.08 [2.0], 0.09 [2.3], 0.11 [2.8], 0.12 [3.0], 0.14 [3.5], 0.15 [3.8], 0.17 [4.3], 0.18 [4.5], 0.20 [5.1], 0.21 [5.3], 0.23 [5.8], 0.25 [6.3]	1.00 [0.45]



С

ØA

5/16-18 UNC

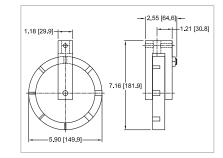


Includes a 5/16-18M to #10-32F adapter and #10-32 M/M stud with jam nuts

### High capacity wire terminal grip

For securing wire terminals, cables, connectors, and other samples for pull testing. Indexing wheel contains grooves of varying widths to accommodate a wide range of sample shapes and sizes. Integrated eye end.

Model No.	Capacity lbF [kN]	Groove Widths	Weight lb [kg]
G1093	2,000 [9]	0.08 [2.0], 0.12 [3.0], 0.16 [4.0], 0.20 [5.0], 0.24 [6.0], 0.31 [8.0], 0.39 [10.0], 0.46 [11.8]	6.4 [2.9]







Mark-10 Corporation ■ www.mark-10.com ■ info@mark-10.com Toll-free: 888-MARK-TEN ■ Tel: 631-842-9200 ■ Fax: 631-842-9201



Page 11 of 23

**Grips & Attachments** 

# **Grips & Attachments**

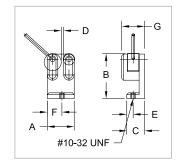
32-1060 REV 0623

#### Page 12 of 23

## **Dual roller grips**

For securing the ends of wire, cable, and tubing samples for pull testing. Engaging and disengaging samples is quick and easy via an efficient cam design and convenient side slot for sample insertion. Serrated steel rollers produce effective gripping characteristics.

Model No.	Capa lbF		Weight lb [kg]				
G1002	500 [2,500]		0.19 [0.09]				
G1002-1	500 [2	2,500]	0.24 [0.11]				
Model No.	Α	В	С	D	E	F	G
G1002	1.18 [30.0]	2.00	0.75	0 - 0.22 [0 - 5.6]	0.25	0.64	1.0
G1002-1	1.30 [33.0]	[50.8]	[19.1]	0.10 - 0.34 [2.5 - 8.6]	[6.4]	[16.5]	[25.4]





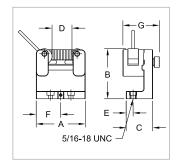
Includes a #10-32 M/M stud with jam nuts

### Adjustable dual roller grip

For securing tubing, cables, and odd shaped samples for pull testing applications. Engaging and disengaging samples is quick and easy, with a side slot for sample insertion and serrated steel rollers. Rollers can be repositioned as required for the application.

Mode	Model No. Capacity IbF [N]				Weight lb [kg]		
G1085		500 [2,500]		0.51 [0.23]			
Α	В	С	l	D	E	F	G
2.40 [61.0]	2.45 [62.2]	1.30 [33.0]	-	1.00 25.4]	0.34 [8.6]	1.20 [30.5]	1.78 [45.3]

Includes a 5/16-18 M/M stud with jam nuts



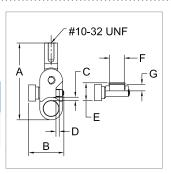


### Miniature filament grip

For securing small diameter wires and filaments. The sample wraps around the bollard and the loose end is secured by the adjustable jaw. Integrated swivel ensures sample alignment under load.

Model No.	Cap. lbF [N]	Weight lb [kg]	A	В	с	D	E	F	G
G1078	50	0.06	2.38	1.09	0.10	0.10	0.55	Ø0.45	0.20
	[250]	[0.03]	[60.4]	[27.7]	[2.5]	[2.5]	[14.1]	[11.4]	[5.1]

Includes #10-32 M/M stud with jam nuts







Mark-10 Corporation ■ www.mark-10.com ■ info@mark-10.com Toll-free: 888-MARK-TEN ■ Tel: 631-842-9200 ■ Fax: 631-842-9201

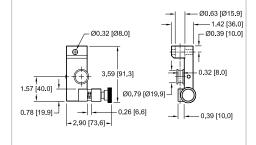


32-1060 REV 0623

## Wire / rope grip, medium

For securing wire and rope. The sample wraps around the bollard and the loose end is secured by the adjustable rubber-faced jaw. Integrated eye end.

Model No.	Capacity lbF [N]	Weight lb [kg]
G1103	200 [1,000]	0.6 [0.3]

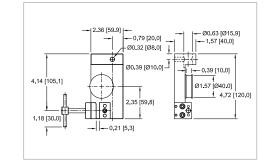




## Wire / rope grip, large

For securing wire and rope. The sample wraps around the bollard and the loose end is secured by an adjustable jaw. Integrated eye end.

Model No.	Capacity IbF [N]	Weight lb [kg]
G1102	1,000 [5,000]	1.8 [0.8]

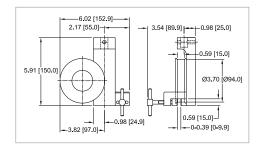




## Wire / rope grip, high capacity

For high capacity wire and rope pull testing applications. Secures the free end of the sample via a bollard and vise. Integrated eye end.

Model No.	Capacity lbF [kN]	Weight lb [kg]
G1092	2,000 [9]	6.0 [2.7]

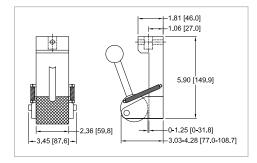




## High capacity eccentric roller grip

Features a serrated cam for effectively securing wires, plastics, textiles, and other materials in pull testing applications. Integrated eye end.

Model No.	Capacity lbF [kN]	Weight lb [kg]
G1094	2,000 [9]	7.4 [3.4]







Page 13 of 23

Specifications subject to change without prior notice

32-1060 REV 0623

#### **Compression / Bend / Push**

#### **Compression plates**

For compressing springs, foams, cartons, aerosol cans, and many other products.

Model No.	Cap. lbF [N]	Weight lb [kg]	ØA	Thread	Material	
G1009	200 [1,000]	0.08 [0.04]	2.0 [51.0]	#10-32 UNF	Aluminum	
G1009-1	500 [2,500]	0.27 [0.12]	3.0 [76.2]	5/16-18 UNC		

G1009 includes a #10-32 M/M stud with jam nuts

G1009-1 includes a 5/16-18M/M stud with jam nuts

## High capacity compression plates

These high capacity compression plates are ideal for testing springs, foams, and other materials. Concentric circular grooves aid in centering the sample. Select from two sizes. Integrated eye end mount. Eye end adapters are available to adapt to Mark-10 load cells, force gauges, and test stands.

Model No.	Capacity lbF [kN]	Weight lb [kg]	ØA	В	Material
G1087	2,000 [9]	1.50 [0.68]	3.78 [96.0]	1.28 [32.5]	202.00
G1087-1	2,000 [9]	0.63 [0.29]	2.20 [55.9]	1.18 [30.0]	303 SS

## Self-aligning compression plate

This self-aligning compression plate adjusts to the angle of the sample via four adjustable screws and nuts. Ideal for ensuring parallelism and complete sample engagement, particularly for low-deflection springs and other materials with high spring rates. Integrated eye end mount. Eye end adapters are available to adapt to Mark-10 load cells, force gauges, and test stands.

Model No.	Capacity lbF [kN]	Weight lb [kg]	Material
G1123	2.80	2.80	Steel 58 HRC,
	[1.27]	[1.27]	nickel-plated

MARK - 10



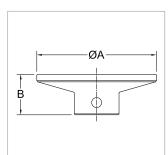
#### Page 14 of 23

ØA Æ THREAD

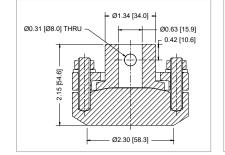
0.50 [12.7]



**Grips & Attachments** 











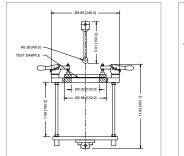
#### 32-1060 REV 0623

#### Page 15 of 23

### **Puncture fixture**

For determining puncture resistance of plastic films and other thin materials. Includes fixture and probe. Integrated eye end.

Model No.	Capacity lbF [kN]	Weight Ib [kg]	
G1110	1,000 [5]	Fixture: 19.0 [8.6] Probe: 0.4 [0.2]	



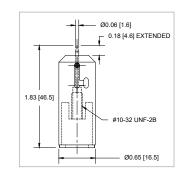


**Grips & Attachments** 

#### Puncture fixture G1099

For determining puncture resistance of gypsum board and other materials.

Model No.	Capacity IbF [N]	Weight lb [kg]
G1099	20 [100]	0.04 [0.02]

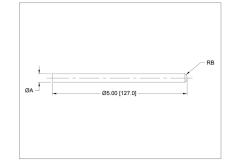




### **Magness Taylor Food Texture Probes**

These probes are designed for penetrating fruits, vegetables, and other foods, for determining puncture resistance and ripeness.

Model No.	Capacity lbF [N]	ØA	RB
G1122-1	100 [500]	0.31 [7.9]	0.19 [4.8]
G1122-2	100 [500]	0.44 [11.1]	0.35 [8.9]







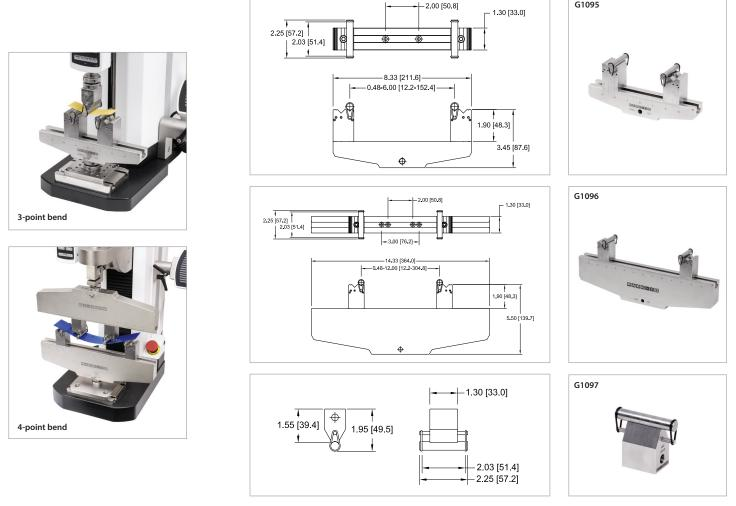




#### 32-1060 REV 0623

#### **Bend fixtures**

Family of fixtures for 3-point and 4-point bend testing of plastics, metals, ceramics, tubing, and many other materials. Two base sizes are available, along with an upper anvil, and optional roller diameters. Use a base-anvil combination for 3-point bend testing or two bases for 4-point bend testing.



Model No.	Capacity IbF [kN]	Weight Ib [kg]	Housing material	Block material	Roller material	Includes
G1095	500 [2.5]	3.0 [1.3]	2024 AI	303 SS	416 SS, hardened	Two 10 mm dia. rollers and o-rings
G1096	2,000 [10]	7.1 [3.2]	2024 AI	303 SS	416 SS, hardened	Two 10 mm dia. rollers and o-rings
G1097	2,000 [10]	0.5 [0.2]	303 SS	-	416 SS, hardened	10 mm. dia. roller and o-rings

Includes mounting hardware to mount to the following test stands: ESM303, ESM1500/750 (w/AC1055 plate), ES30, TSC1000, TSF, ES10/ES20 (w/AC1060 plate). May also be mounted via integrated eye end.

## **Optional Items**

Model No.	Description
AC1067	Rollers for bend fixtures, 1 mm dia., set of 4
AC1067-1	Rollers for bend fixtures, 2 mm dia., set of 4
AC1067-2	Rollers for bend fixtures, 5 mm dia., set of 4





Mark-10 Corporation www.mark-10.com info@mark-10.com Toll-free: 888-MARK-TEN Tel: 631-842-9200 Fax: 631-842-9201



**Grips & Attachments** 

G1095

Page 16 of 23

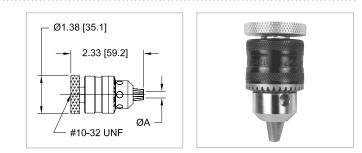
32-1060 REV 0623

## Jacobs chuck pin vises

Page 17 of 23

For securing pins, round samples, and fixtures.

Model No.	Capacity lbF [N]	Weight Ib [kg]	ØA
G1010		0.35 [0.16]	0.062 - 0.375 [1.6 - 9.5]
G1010-1	30 lbF [150 N]	0.25 [0.11]	0.028 - 0.25 [0.7 - 6.3]
G1010-2		0.66 [0.30]	0.078 - 0.5 [2.0 - 12.7]



Includes a #10-32 M/M stud with jam nuts

## Padded attachments

For applications in physical therapy and ergonomics, including muscle strength testing, job task requirements, and more.

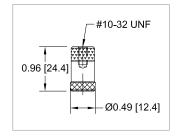
Model No.	Capacity IbF [N]	Weight lb [kg]				
G1019	500 [2,500]	0.03 [0.01]	G1019	G1020	G1021	G1112
G1020	500 [2,500]	0.13 [0.06]		01020	GIOZI	GIIIZ
G1021	500 [2,500]	0.25 [0.11]				
G1112	500 [2,500]	0.28 [0.13]	5/16-18 UNC	- 1.00 [25.4]	<sub>[</sub>	5/16-18 UNC —
	16-18M to #10 r, 5/16-18 jam nut.		1.00 [25.4]	4.00 [101.6]	- 4.00 [101.6]	
			1.00 [25.4]	1.00 [25.4]	R3.20 [81.3] - 1.00 [25.4] -	0.84 [21.3]

## **Rubber tip**

Simulates a finger for testing pushbuttons, membrane switches, touch-screen panels, keyboards, etc.

Model No.	Capacity IbF [N]	Weight lb [kg]
G1011	50 [250]	0.01 [0.004]

Includes a #10-32 M/M stud with jam nuts







Mark-10 Corporation ■ www.mark-10.com ■ info@mark-10.com Toll-free: 888-MARK-TEN ■ Tel: 631-842-9200 ■ Fax: 631-842-9201



#### 32-1060 REV 0623

## Syringe compression fixture

For testing compression force of a syringe plunger, as per ISO 7886-1 and other relevant standards.

Consists of:

- 1. Frame
- 2. Replaceable blank inserts (4)
- 3. Cup tray
- 4. G1009 compression plate

Model No.	Capacity lbF [N]	Weight lb [kg]
G1089	100 [500]	1.89 [0.86]

Includes 5/16-18 M/M stud with jam nuts

#### **Torque / Force**

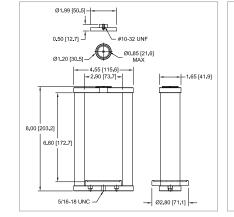
#### **Universal bottle grip**

For gripping bottles and containers in closure torque testing applications. Eight rubber edged gripping arms secure a wide range of sample shapes and sizes and may be individually positioned at angles up to 180°. Mounts directly to Series TST torque test stands, most force test stands, and G1045 90° peel fixture for applications such as top load testing and 90° peel testing.

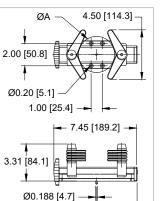
Model No.	Capacity lbFin [Nm]	Weight lb [kg]	ØA	
G1023	100 [11.3]	1.50 [0.7]	4.80 [122.0] MAX	
Model No.	Description			
G1068	Adapter, G1023 to force test stand / G1045 fixture			

G1023 includes mounting hardware for Series TST test stands or G1068 adapter.

G1068 includes mounting hardware for the G1023 fixture and the following test stands: ESM303, ESM1500/750 (w/AC1055 plate), ES30, TSC1000, TSF, ES10/ES20 (w/AC1060 plate)







3.22 [81.8]



# **Grips & Attachments**

Page 18 of 23

MARK - 10



Page 19 of 23

32-1060 REV 0623

## Universal V-jaw grip

For gripping round objects. Serrated, reversible aluminum jaws effectively grip a wide range of sample shapes and sizes. Mounts directly to Jacobs chucks, force gauges, and test stands.

Model No.	Torque Cap IbFin [N		e Capacity lbF [N]	Weight lb [kg]
G1053	100 [11.3]		100 [500]	0.39 [0.18]
A	В	с	ØD1*	ØD2*

Α	В	C	ØD1*	ØD2*
3.1	1.77	1.6	1.10 - 1.55	0.65 - 1.10
[78.7]	[45.0]	[40.6]	[27.9 - 39.4]	[16.5 - 27.9]

## Universal cap grip

For securing caps, lids, and other similar items for torque and pull testing. Accommodates a wide range of sample sizes, and can be used manually with a torque gauge or mounted to a test stand.

Model No.	Capacity	Weight lb [kg]
G1058	100 lbFin [11.3 Nm] or 50 lbF [250 N]	0.65 [0.29]

Α	В	С	D	E	ØMIN - ØMAX
0.9	3.8	3.2	2.8	1.0	0.20 - 3.50
[22.9]	[96.5]	[81.3]	[71.1]	[25.4]	[5.1 - 89.0]

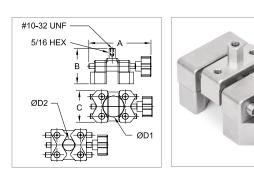
Includes #10-32 M/M stud with jam nuts

### Jacobs chuck grips

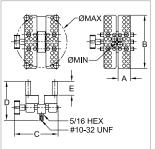
For securing round samples, fixtures, or bits in torque applications.

Model No.	Capacity IbF [N]	Weight Ib [kg]	ØA	ØB	øc
G1022-1					0.028 - 0.250 [0.7 - 6.3]
G1022-2	100 lbFin [11.3 Nm]	0.50 [0.23]	N/A	0.188 [4.7]	0.062 - 0.375 [1.6 - 9.5]
G1022-3					0.078 - 0.500 [2 - 12.7]


Includes mounting hardware for Series TST torque test stands



\* Reverse the jaws to switch from ØD1 to ØD2 Includes a #10-32 M/M stud with jam nuts











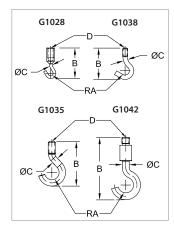
#### 32-1060 REV 0623

#### **Basic Attachments & Adapters**

#### Hooks

#### For general pull testing applications.

Model No.	Capacity IbF [N]	Weight	RA	В	øc	D
G1028	20 [100]	0.010 [0.005]	0.05 [1.3]	1.00 [25.4]	0.10 [2.5]	#10-32F
G1038	200 [1,000]	0.020 [0.009]	0.20 [5.1]	1.50 [38.1]	0.19 [4.8]	#10-32M
G1035	500 [2,500]	0.050 [0.023]	0.30 [7.6]	1.90 [48.3]	0.28 [71]	5/16-18M
G1042	1,000 [4500]	0.320 [0.145]	0.5 [12.7]	4.10 [104.1]	0.45 [11.4]	1/2-20M

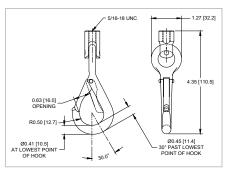




### **Snap hook**

For general pull testing applications. Features a snap clasp, for added safety in pull testing applications. Swiveling action ensures proper alignment.

Model No.	Capacity lbF [N]	Weight lb [kg]
G1107	500 [2,500]	0.3 [0.14]

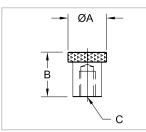




### Flat heads

For compression testing of buttons, small springs, membrane switches, etc.

Model No.	Capacity lbF [N]	Weight lb [kg]	ØA	В	с
G1029	200 [1,000]	0.01 [0.005]	0.5 [12.7]	0.5 [12.7]	#10-32F
G1036	500 [2,500]	0.06 [0.027]	0.75 [19.1]	0.87 [22.1]	5/16-18F







Mark-10 Corporation ■ www.mark-10.com ■ info@mark-10.com Toll-free: 888-MARK-TEN ■ Tel: 631-842-9200 ■ Fax: 631-842-9201



Specifications subject to change without prior notice

Grips & Attachments Page 20 of 23

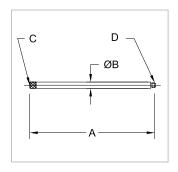
# **Grips & Attachments**

32-1060 REV 0623

## **Extension rods**

For use between force gauge, grips, and attachments. Suitable for tension and compression applications.

Model No.	Capacity IbF [N]	Weight lb [kg]	A	ØB	с	D
G1024		0.05 [0.023]	5.0 [127.0]			
G1024-1	200 [1,000]	0.02 [0.009]	2.0 [50.8]	0.25 [6.4]	#10-32F	#10-32M
G1024-2	[1,000]	0.01 [0.005]	1.0 [25.4]	[0,1]		
G1031	500	0.25 [0.113]	5.0 [127.0]	0.50		
G1031-1	500 [2,500]	0.10 [0.045]	2.0 [50.8]	0.50 [12.7]	5/16-18F	5/16-18M
G1031-2	[2,000]	0.25 [0.113]	1.0 [25.4]	[,]		



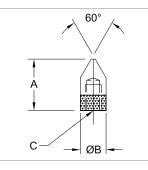


Page 21 of 23

## **Chisel points**

For compression testing applications.

Model No.	Capacity IbF [N]	Weight Ib [kg]	A	ØB	с
G1025	200 [1,000]	0.003 [0.001]	0.50 [12.7]	0.25 [6.4]	#10-32F
G1032	500 [2,500]	0.040 [0.018]	1.00 [25.4]	0.50 [12.7]	5/16-18F

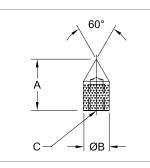




## **Cone points**

For various compression and testing applications.

Model No.	Capacity lbF [N]	Weight lb [kg]	A	ØB	с
G1026	200 [1,000]	0.003 [0.001]	0.50 [12.7]	0.25 [6.4]	#10-32F
G1033	500 [2,500]	0.030 [0.014]	1.00 [25.4]	0.50 [12.7]	5/16-18F







Mark-10 Corporation ■ www.mark-10.com ■ info@mark-10.com Toll-free: 888-MARK-TEN ■ Tel: 631-842-9200 ■ Fax: 631-842-9201



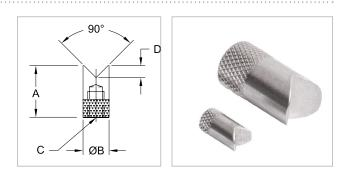
# **Grips & Attachments**

32-1060 REV 0623

### V-grooves

For compression testing of round or odd-shaped samples.

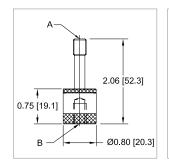
Model No.	Capacity IbF [N]	Weight lb [kg]	A	ØB	с	D
G1027	200 [1,000]	0.004 [0.002]	0.50 [12.7]	0.25 [6.4]	#10-32F	0.08 [2.0]
G1034	500 [2,500]	0.040 [0.018]	1.00 [25.4]	0.50 [12.7]	5/16- 18F	0.25 [6.4]



## Swivel adapters

For use between grips and force gauges to provide a swiveling action for proper sample alignment.

Model No.	Capacity IbF [N]	Weight Ib [kg]	A	В
G1018-1	200 [1,000]	0.12 [0.05]	#10-32M	#10-32F
G1018-2	500 [2,500]	0.27 [0.12]	5/16-18M	5/16-18F





Page 22 of 23





32-1060 REV 0623

## Thread adapters & couplings

	Model No.	Capacity lbF [N]	Length In [cm]	Thread A	Thread B
	G1050	100	0.75 [19.1]	#4-40M	#10-32F
	G1051	[500]	0.55 [14.0]	#4-40M	#10-32M
	G1039		0.75 [19.1]	#10-32F	#10-32F
	G1030		0.50 [12.7]	5/16-18M	#10-32F
-	G1057		1.00 [25.4]	#10-32F	M6F
Contract of Contraction	G1060	200	0.50 [12.7]	#10-32M	#10-32M
	G1047	[1,000]	0.75 [19.1]	#10-32M	M4F
	G1048		0.75 [19.1]	M4M	#10-32F
	G1054		0.75 [19.1]	M6M	#10-32F
-	G1063		1.30 [33.0]	#10-32M	5/16-18F
	G1040		0.92 [23.4]	5/16-18M	5/16-18M
	G1037		1.00 [25.4]	5/16-18F	5/16-18F
	G1049		1.25 [31.8]	M6M	5/16-18F
	G1059	500	1.13 [28.7]	5/16-18F	1/2-20F
New Com	G1041	[2,500]	1.06 [26.9]	1/2-20M	5/16-18M
Com B.	G1066		0.75 [19.1]	5/16-18F	1/2-20M
Salle .	G1067		0.75 [19.1]	1/2-20M	10-32F
	G1069		1.25 [31.8]	5/16-18F	1/4-28M
	G1091	1,000	1.30 [33.0]	1/2-20F	1/2-20F
	G1044	[5,000]	Adapter plate, 1/2-20F. Compa ESM303, ESM1500 (w/AC1055 (w/AC1060 plate). Mounting h	5 plate), TSF, TSB100, TS	
	G1113	100 [500]	0.75 [19.1]	МЗМ	#4-40F
	AC 1082	100 [500]	0.75 [19.1]	#10-32M	#10-32M
	AC 1082-1	500 [2,500]	1.00 [25.4]	5/16-18M	5/16-18M
	AC 1082-2	2,000 [9,000]	1.50 [38.1]	1/2-20M	1/2-20M

For use between gauges, load cells, test stands grips, and attachments. Suitable for tension and compression applications.







Mark-10 Corporation ■ www.mark-10.com ■ info@mark-10.com Toll-free: 888-MARK-TEN ■ Tel: 631-842-9200 ■ Fax: 631-842-9201



Page 23 of 23